

Tilt Sensor Switch

| | Item No. | RBS130100 | Description | Ball-Contact | Version | 11 |
|---|----------|-----------|-------------|--------------|---------|---------|
| I | Page | 1 of 9 | | Publish Date | Jul. 0 | 3, 2018 |

FUNCTIONS

- 1. Rotation detecting for vertical PCB.
- 2. Vibration detecting for horizontal PCB.



APPLICATIONS

- 1. Rotation Detection for LCD monitor
- 2. Alarm system
- Wake up systems for power saving, such like remote controllers
- 4. Automatically power off for Sporting equipment
- 5. Toys, Entertainment devices



No.1, Jingke 3rd Rd., Nantun Dist., Taichung City 40852, Taiwan http://www.oncque.com



Tilt Sensor Switch

| Item No. | RBS130100 | Description | Ball-Contact | Version | 11 |
|----------|-----------|-------------|--------------|---------|---------|
| Page | 2 of 9 | | Publish Date | Jul. 0 | 3, 2018 |

FEATURES

- 1. PCB direction for applications
 - Suitable for horizontal PCB: Vibration detecting.
 - Suitable for vertical PCB: Rotation detecting.
- 2. Switch State:
 - Rotation detection: DIP Normal close.
 - Vibration detection:

RBS130100 acts like a normally close switch which chatters open and close as it is tilted or vibrated. Note that the RBS130100 is <u>not guaranteed to be close</u> --- occasionally the sensing mechanism may remain close when at rest. The engineer should design his or her software to look for high-to-low and low-to-high edge transitions rather than an open or closed state of the switch.

- 3. Gold-plated ball and terminals, low possibility of oxidization.
- 4. Housing made of high insulation plastic material, free from electric conduction and rust problem.
- 5. All plastic materials subject to industrial purpose, resist high temperature and meet fireproof function.
- 6. Simple ON and OFF signals, easy for design.
- 7. RoHS compliance, an ideal substitute for mercury switch.
- 8. A more economical tilt and rotation detection option than IC design solution.
- 9. All made in Taiwan and examined before shipment.



No.1, Jingke 3rd Rd., Nantun Dist., Taichung City 40852, Taiwan http://www.oncque.com



Tilt Sensor Switch

| Item No. | RBS130100 | Description | Ball-Contact | Version | 11 |
|----------|-----------|-------------|--------------|---------|---------|
| Page | 3 of 9 | | Publish Date | Jul. 0 | 3, 2018 |

PATENTS

- 1. Taiwan Patent No. I 261280
- 2. U.S.A. Patent No. US 7,473,857 B2
- 3. U.S.A. Patent No. US 7,256,360 B1
- 4. China Patent No. ZL 200610078234.3
- 5. China Patent No. 201220308500.8



No.1, Jingke 3rd Rd., Nantun Dist., Taichung City 40852, Taiwan http://www.oncque.com

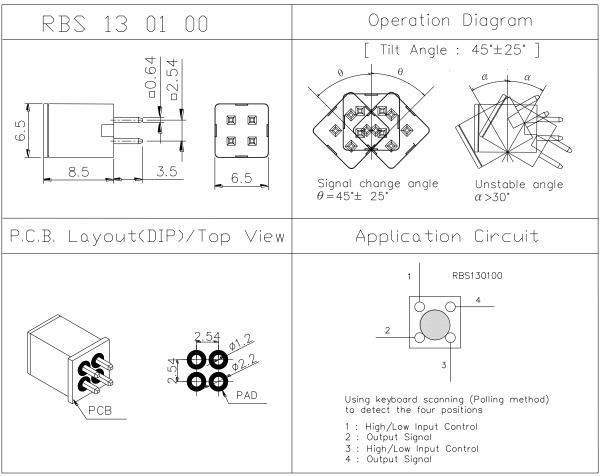


Tilt Sensor Switch

| Item No. | RBS130100 | Description | Ball-Contact | Version | 11 |
|----------|-----------|-------------|--------------|---------------|----|
| Page | 4 of 9 | | Publish Date | Jul. 03, 2018 | |

DIMENSIONS / OPERATION / P.C.B. LAYOUT (Unit: mm, Tolerance: ±0.25mm)







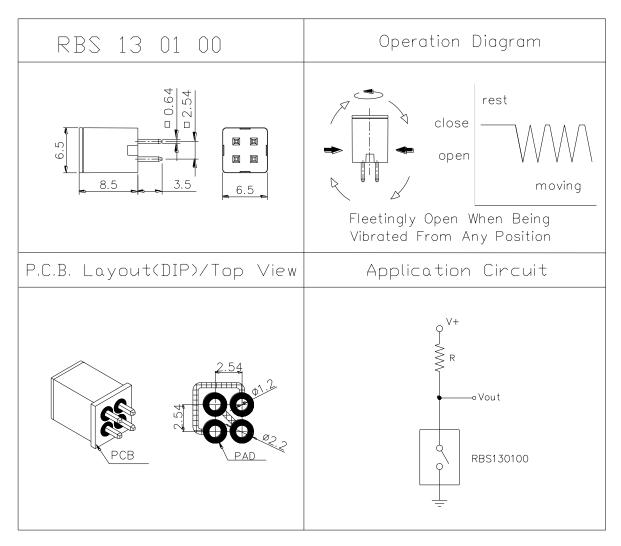
No.1, Jingke 3rd Rd., Nantun Dist., Taichung City 40852, Taiwan http://www.oncque.com



Tilt Sensor Switch

| Item | No. | RBS130100 | Description | Ball-Contact | Version | 11 |
|------|-----|-----------|-------------|--------------|---------|---------|
| Pa | ge | 5 of 9 | | Publish Date | Jul. 0 | 3, 2018 |

Fig. 2





No.1, Jingke 3rd Rd., Nantun Dist., Taichung City 40852, Taiwan http://www.oncque.com



Tilt Sensor Switch

| Item No. | RBS130100 | Description | Ball-Contact | Version | 11 |
|----------|-----------|-------------|--------------|---------------|----|
| Page | 6 of 9 | | Publish Date | Jul. 03, 2018 | |

Current/Voltage Suggested

| Input Current (mA) | Operating Voltage (V) | Condition |
|--------------------|-----------------------|-----------|
| 1.0 | 5 | |

ELECTRICAL CHARACTERISTICS

| 1 | Contact Rating | 10 mA, 5 VDC |
|---|---|------------------------|
| 2 | Contact Resistance (For rotation detection only) | 10 Ω max. |
| 3 | Operation Diagram | Refer to Fig. 1 |
| 4 | Insulation Resistance | 1000 MΩ min., 100 VDC |
| 5 | Dielectric Strength | 500 VDC min., 1 minute |
| 6 | Capacitance | 5 pF max. |
| 7 | Conductive Rate | 96% min. |



No.1, Jingke 3rd Rd., Nantun Dist., Taichung City 40852, Taiwan http://www.oncque.com



Tilt Sensor Switch

| Item No. | RBS130100 | Description | Ball-Contact | Version | 11 |
|----------|-----------|-------------|--------------|---------|----------|
| Page | 7 of 9 | | Publish Date | Jul. C | 03, 2018 |

RELIABLE TEST ITEMS

Reliable Test for RBS130100

| | Test Item | Test Content |
|---|-----------------------|-------------------------------------|
| 1 | Operation Temperature | -25°C ~ 85°C |
| 2 | Storage Temperature | -40°C ~ 85°C |
| 3 | Humidity | 40 °C / 95 %RH |
| 4 | Mechanical Life | 2 Hz, horizontal 1,000,000 times |
| 5 | Electrical Life | 100,000 times |

SOLDERING CONDITION

Following soldering conditions are for reference only, please use soldering information that solder paste manufacturer recommends.

| Condition | | | | |
|-----------------------------------|--------------------------|------------------|--|------|
| Suitable Production Process | Soldering Temperature | Soldering Time | Wattage of Manual Soldering | Туре |
| Wave Soldering | 260±5°C | < 5 seconds max. | - | DIP |
| Manual Soldering | 300±5°C | < 3 seconds max. | 30W or Temperature- controlled manual soldering | DIP |



No.1, Jingke 3rd Rd., Nantun Dist., Taichung City 40852, Taiwan http://www.oncque.com




Tilt Sensor Switch

| Item No. | RBS130100 | Description | Ball-Contact | Version | 11 |
|----------|-----------|-------------|--------------|---------|---------|
| Page | 8 of 9 | | Publish Date | Jul. 0 | 3, 2018 |

PACKAGE

| | Part Number | Package | Quantity | Total | Dimension (mm) | |
|----|-------------|-----------|-----------|------------|----------------|--|
| 1. | RBS130100 | PE Bag | 500 pcs | 500 pcs | 205L*145W | |
| | | Inner Box | 10PE Bags | 5,000 pcs | 348L*191W*85H | |
| | | Carton | 3 Boxes | 15,000 pcs | 364L*278W*213H | |

* Package shown as below for reference.





No.1, Jingke 3rd Rd., Nantun Dist., Taichung City 40852, Taiwan http://www.oncque.com



Tilt Sensor Switch

| | Item No. | RBS130100 | Description | Ball-Contact | Version | 11 |
|---|----------|-----------|-------------|--------------|---------------|----|
| I | Page | 9 of 9 | | Publish Date | Jul. 03, 2018 | |

NOTE

- 1. Suggestion for usage: For vibration usage or application, we suggest to add hysteresis for IC; if vibration is heavy [,] optical type of sensor switch is recommended.
- 2. For the continued product improvement as one of the company policy, specifications may change or update without notice. The latest information can be obtained through our sales offices. Normally, all products are supplied under our standard conditions.
- 3. If buyer's products will stay in power supply for a long time which needs very high stability, optical sensor switch is strongly recommended.

PRECAUTIONS FOR USE

- If the products is intended to be used for other endurance equipment requiring higher safety and reliability such as life support system, space and aviation devices, disaster and safety system, it's necessary to make verification of conformity or contact us for the details before using.
- 2. Do not try to clean the switch with a solvent or similar substance after the soldering process.
- 3. Use water-soluble flux may damage the switch.
- 4. Please follow the soldering instruction accordingly, otherwise might lead to defective.
- 5. Do not use switch in the environment of high humidity, because such an environment may cause the leakage current between the terminals.
- 6. Please do not exceed the rated load as there will be a risk of disabling the product function.
- 7. In the circuit, switch should not be near or directly connected with the magnetic component solder joints (for example: relays, transformers, etc.).



No.1, Jingke 3rd Rd., Nantun Dist., Taichung City 40852, Taiwan http://www.oncque.com