## Surface-mounted luminaire

## MACH LED PRO - MUAL 2 S 112571026-00082511



## fitted with

work equipment connected load power consumption luminous flux luminous efficacy light distribution system of protection class of protection technology usage luminaire body lamp cover weight (net) mains lead design fastening special features

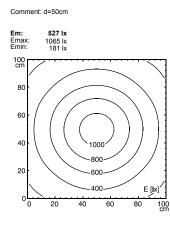


ENGINEER OF LIGHT.

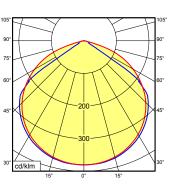
2 x Light-emitting diode light colour neutral white without 24 V; DC approx. 12 W approx. 800 lm approx. 67 lm/W direct IP 67 Ш switchable external aluminium, anodised, screen, clear approx. 0.7 kg approx. 3.0 m; with free stranded wires mounted version screws mounted version

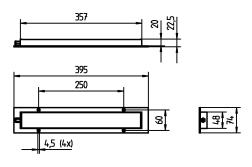


## illuminance



luminous intensity





Errors and technical changes excepted. Images can vary from original. Photometric and electrical data may vary due to component tolerances.