Surface-mounted luminaire

LUMATRIS - MSAL 96 S 113097000-00596880



fitted with

work equipment connected load power consumption luminous flux luminous efficacy light distribution **Beam Angle** light colour color rendering index (CRI) system of protection class of protection technology usage luminaire body lamp cover weight (net) mains supply

design fastening dimension special features



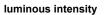
ENGINEER OF LIGHT.

LED Energy efficiency category A+ without 22-26 V; DC approx. 32 W approx. 2200 lm approx. 69 lm/W direct 100 daylight white, approx. 5600 K > 80 IP IP 68 - 1m/ IPX9; DIN EN 60529 Ш switchable external aluminium, anodised, aluminium coloured anodised glass screen approx. 4.0 kg built-in plug RSFPM 5/0.5 M mounted version mounting rail, tap hole 2xM6 A=770mm diffuser, connection on the rear side

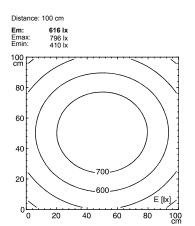


RSFPM 5/0.5 M

illuminance

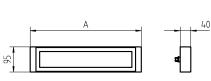


C0-C180



90° 75° 60° 45° 45° <u>400</u> <u>400</u> <u>45°</u> <u>4°</u> <u>45°</u> <u>45°</u>

C90-C270



Errors and technical changes excepted. Images can vary from original.