Tube luminaire RL70LE- 96 N

113284000-00712036



ENGINEER OF LIGHT.

fitted with

work equipment connected load Power consumption luminous flux luminous efficacy light distribution light colour color rendering index (CRI) Glare-free System of protection class of protection technology usage luminaire body weight (net) mains supply

Fastening dimension light output outside diameter side part special features LED Energy efficiency category A+ without 22-26 V; DC approx. 50 W approx. 3800 Im approx. 76 lm/W direct neutral white, approx. 5000 K > 80 diffuser foil IP 67 Ш switchable external acrylic (PMMA), clear, approx. 3.1 kg built-in plug ST16/2 BS pipe clamp (accessory) A=1210 mm D=1156 mm 70 mm A with screwed cable gland light forming

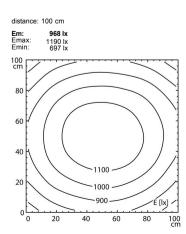
CE



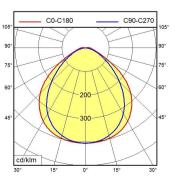


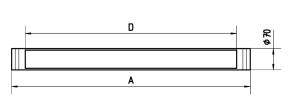
ST16/2 BS

illuminance



luminous intensity





Errors and technical changes excepted. Images can vary from original. Photometric and electrical data may vary due to component tolerances.