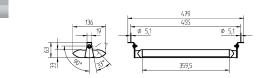
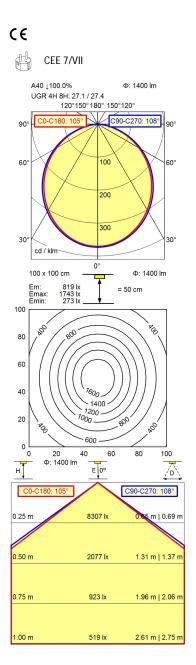
Workplace-system luminaire TANEO TNU 1400/950/D

114460000-00811075





LED



light source work equipment connected load secondary tension power consumption sec. power consumption luminous flux luminous efficiency light type/-color colour temperatur color rendering index light distribution direct ratio beam angle chromaticity tolerance LED luminance (L65) unified glare rating (4H 8H) system of protection class of protection technology operation housing cover weight (net) mains lead

design

fastening

special features

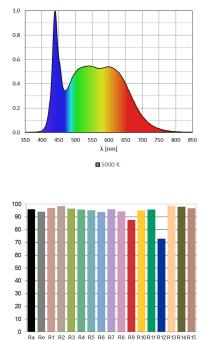
electronic transformer 100 - 240 V; alternating current (AC); 50 Hz; 60 Hz 24 V ca. 23 W ca. 19 W approx. 1.400 lm approx. 73 lm/W cold white approx. 5.000 K $CRI \ge 90; R9 \ge 50$ direct approx. 100 % 110° < 3 SDCM $\leq 23.000 \text{ cd/m}^2$ 005 IP 20 I with plug-in power supply; III without plug-in power supply continuously dimmable; Touch DIM multi-function switch sectional aluminium; anodised; aluminium coloured anodised Polycarbonate (PC); milky ca. 1,4 kg ca. 4,7 m; mains plug; CEE 7/VII mounted version screw-down bracket, horizontal

fixed connection

Workplace-system luminaire TANEO TNU 1400/950/D

114460000-00811075





CRI