Power Entry Modules with Line Filter https://www.schurter.com /PG06

IEC Appliance Inlet C14 with Filter, Fuseholder 1- or 2-pole



Screw-on from front side with 2-pole fuseholder Typ 5220, Fuseholder 2-pole Screw-On Version



Snap-in mounting from front side with 2-pole fuseholder Typ 5220, Fuseholder 2-pole Snap-In Version



See below: **Approvals and Compliances**

Description

- Panel mount :
- Snap-in or screw-on mounting from front side
- 3 Functions :
- Appliance Inlet Protection class I , Fuseholder for fuse-links 5 x 20 mm 2-pole, Line filter in standard and medical version
- Quick connect terminals 6.3 x 0.8 mm

Unique Selling Proposition

- Ultra-compact design
- Recessed faston connectors
- High quality filter case made of stainless steel
- Highly resistant since potted filter

Technical Data

Characteristics

- All single elements are already wired
- Plug removal necessary for fuse-link replacement
- Suitable for use in equipment according to IEC/UL 60950 Suitable for use in medical equipment according to IEC/UL 60601-1

5220

References

Alternative: version without line filter 6220 Alternative: Standard version

Weblinks

pdf data sheet, html data sheet, General Product Information, Distributor-Stock-Check, Accessories, Detailed request for product

loonnoar Bata			
Ratings IEC	1 - 10A @ Ta 40 °C / 250 VAC; 50 Hz	appliance inlet/-outlet	C14 acc. to IEC 60320-1,
Ratings UL/CSA	1 - 10A @ Ta 40 °C / 250 VAC; 60 Hz		UL 498, CSA C22.2 no. 42 (for cold
Leakage Current	standard < 0.5 mA (250 V / 60 Hz) medical < 5 μA (250 V / 60 Hz)		conditions) pin-temperature 70 °C, 10A Protection Class I
Dielectric Strength	> 1.7 kVDC between L-N > 2.7 kVDC between L/N-PE Test voltage (2 sec)	Fuseholder	2-pole, Shocksafe category PC2 acc. to IEC 60127-6, for fuse-links 5 x 20mm
Allowable Operation Tempe- rature	-25 °C to 85 °C	Rated Power Acceptance @ Ta 23 °C	5 x 20: 1.6W (2-pole)
Climatic Category	25/085/21 acc. to IEC 60068-1	Power Acceptance @ Ta $>$	Admissible power acceptance at higher
IP-Protection	from front side IP40 acc. to IEC 60529	23°C	ambient temperature see derating cur-
Protection Class	Suitable for appliances with protection class I acc. to IEC 61140	Line Filter	Ves Standard and Medical Version, IEC
Terminal	Quick connect terminals 6.3 x 0.8 mm		60939, UL 1283, CSA C22.2 no. 8 Technical Details
Panel Thickness S	Screw: max 8mm Mounting screw torque max 0.5Nm Snap-in: 0.8mm to 3mm	MTBF	> 2'300'000 h acc. to MIL-HB-217 F
Material: Housing	Thermoplastic, black, UL 94V-0		

Approvals and Compliances

Detailed information on product approvals, code requirements, usage instructions and detailed test conditions can be looked up in Details about Approvals

SCHURTER products are designed for use in industrial environments. They have approvals from independent testing bodies according to national and international standards. Products with specific characteristics and requirements such as required in the automotive sector according to IATF 16949, medical technology according to ISO 13485 or in the aerospace industry can be offered exclusively with customer-specific, individual agreements by SCHURTER.



Approvals

The approval mark is used by the testing authorities to certify compliance with the safety requirements placed on electronic products. Approval Reference Type: 5220

Approval Logo	Certificates	Certification Body	Description
10	VDE Approvals	VDE	Certificate Number: 101307
c FL us	UL Approvals	UL	UL File Number: E72928

Product standards

Product standards that are referenced

Organization	Design	Standard	Description
IEC	Designed according to	IEC 60320-1	Appliance couplers for household and similar general purposes
IEC	Designed according to	IEC 60939	Passive filters for suppressing electromagnetic interference
IEC	Designed according to	IEC 60127-6	Miniature fuses. Part 6. Fuse-holders for miniature fuse-links
IEC	Designed according to	IEC 61058-1	Switches for appliances. Part 1. General requirements
(UL)	Designed according to	UL 498	Standard for Attachment Plugs and Receptacles
(UL)	Designed according to	UL 1283	Electromagnetic interference filters
CSA Group	Designed according to	CSA C22.2 no. 42	General Use Receptacles, Attachment Plugs, and Similar Wiring Devices
CSA Group	Designed according to	CSA C22.2 no. 8	Electromagnetic interference (EMI) filters

Application standards

Application standards where the product can be used

	•		
Organization	Design	Standard	Description
IEC.	Designed for applications acc.	IEC/UL 60950	IEC 60950-1 includes the basic requirements for the safety of information technology equipment.
IEC	Designed for applications acc.	IEC 60601-1	Medical electrical equipment - Part 1: General requirements for basic safety and essential performance
IEC	Designed for applications acc.	IEC 60335-1	Safety of electrical appliances for household and similar purposes. Meets the requirements for appliances in unattended use. This includes the enhanced requirements of glow wire tests acc. to IEC 60695-2-11 or -12 & -13.

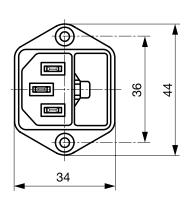
Compliances

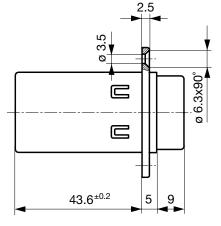
The product complies with following Guide Lines

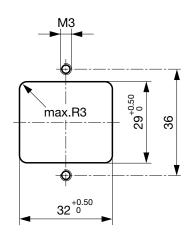
Identification	Details	Initiator	Description
CE	CE declaration of conformity	SCHURTER AG	The CE marking declares that the product complies with the applicable requirements laid down in the harmonisation of Community legislation on its affixing in accordance with EU Regulation 765/2008.
RoHS	RoHS	SCHURTER AG	Directive RoHS 2011/65/EU, Amendment (EU) 2015/836
(China RoHS	SCHURTER AG	The law SJ / T 11363-2006 (China RoHS) has been in force since 1 March 2007. It is similar to the EU directive RoHS.
REACH	REACH	SCHURTER AG	On 1 June 2007, Regulation (EC) No 1907/2006 on the Registration, Evaluation, Authorization and Restriction of Chemicals 1 (abbreviated as "REACH") entered into force.
00	White paper Glow wire test	SCHURTER AG	Meets the requirements of IEC 60335-1 for appliances in unattended use. This includes the enhanced requirements of glow wire tests acc. to IEC 60695-2-11 or -12 &-13.
T	Medical Equipment	SCHURTER AG	Suitable for use in medical equipment according to IEC/UL 60601-1

Dimension [mm]

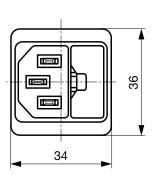
Screw-on mounting type 5220

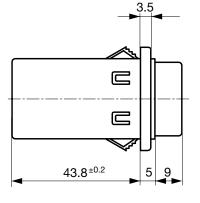


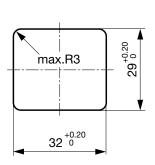




Snap-in mounting type 5220





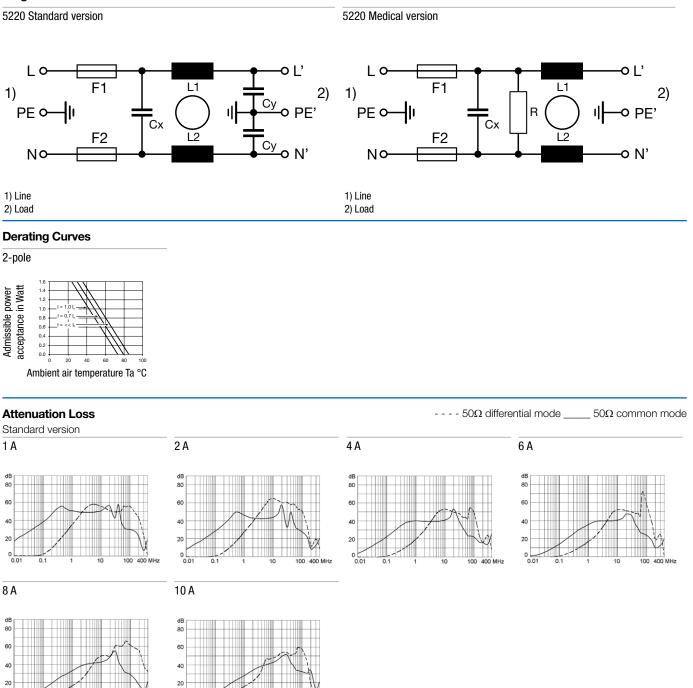


Technical Data of Filter-Components

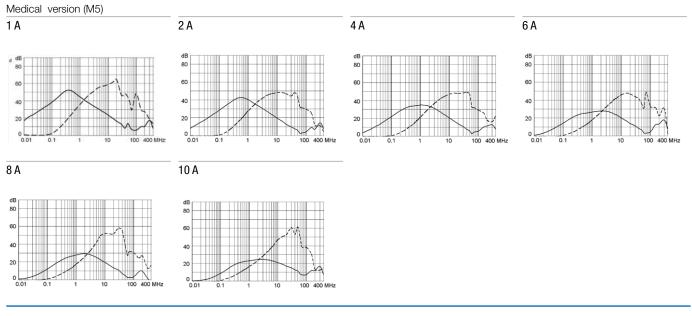
Rated Current [A]	Filter-Type	Inductances L [mH]	Capacitance CX [nF]	Capacitance CY [nF]	R [Μ Ω]
1	Standard Version	2 x 11	47	2.2	-
2	Standard Version	2 x 4	47	2.2	-
4	Standard Version	2 x 1.6	47	2.2	-
6	Standard Version	2 x 0.7	47	2.2	-
8	Standard Version	2 x 0.6	47	2.2	-
10	Standard Version	2 x 0.4	47	2.2	-
1	Medical Version (M5)	2 x 11	47	-	1
2	Medical Version (M5)	2 x 4	47	-	1
4	Medical Version (M5)	2 x 1.6	47	-	1
6	Medical Version (M5)	2 x 0.7	47	-	1
8	Medical Version (M5)	2 x 0.6	47	-	1
10	Medical Version (M5)	2 x 0.4	47	-	1
10	Standard and Medical Version	2 x 11	47	2.2	1

Diagrams

0



100 400 MHz



All Variants

Rated Current [A]	Filter-Type	Panel mounting	Fuseholder	Order Number	
1	Standard Version	Snap-in	2-pole	5220.0143.1	
2	Standard Version	Snap-in	2-pole	5220.0243.1	
4	Standard Version	Snap-in	2-pole	5220.0443.1	
6	Standard Version	Snap-in	2-pole	5220.0643.1	
8	Standard Version	Snap-in	2-pole	5220.0843.1	
10	Standard Version	Snap-in	2-pole	5220.1043.1	
1	Standard Version	Screw	2-pole	5220.0123.1	
2	Standard Version	Screw	2-pole	5220.0223.1	
4	Standard Version	Screw	2-pole	5220.0423.1	
6	Standard Version	Screw	2-pole	5220.0623.1	
8	Standard Version	Screw	2-pole	5220.0823.1	
10	Standard Version	Screw	2-pole	5220.1023.1	
1	Medical Version (M5)	Snap-in	2-pole	5220.0143.3	
2	Medical Version (M5)	Snap-in	2-pole	5220.0243.3	
4	Medical Version (M5)	Snap-in	2-pole	5220.0443.3	
6	Medical Version (M5)	Snap-in	2-pole	5220.0643.3	
8	Medical Version (M5)	Snap-in	2-pole	5220.0843.3	
10	Medical Version (M5)	Snap-in	2-pole	5220.1043.3	
1	Medical Version (M5)	Screw	2-pole	5220.0123.3	
2	Medical Version (M5)	Screw	2-pole	5220.0223.3	
4	Medical Version (M5)	Screw	2-pole	5220.0423.3	
6	Medical Version (M5)	Screw	2-pole	5220.0623.3	
8	Medical Version (M5)	Screw	2-pole	5220.0823.3	
10	Medical Version (M5)	Screw	2-pole	5220.1023.3	


Most Popular.

Availability for all products can be searched real-time:https://www.schurter.com/en/Stock-Check/Stock-Check-SCHURTER

Packaging unit

10 Pcs

Accessories



Mating Outlets/Connectors

Category / Description

Appliance Outlet Overview complete



4787, Mounting: Screw-on mounting, Appliance Outlet: IEC Solder terminals, 10 A, Suitable for appliances with pro- tection class I	4787
4788, Mounting: Snap-in version, Appliance Outlet: IEC Solder terminals or quick connect terminals, 10 A, Suitable for appliances with protection class I	4788
IEC Appliance Outlet F or H, Screw-on Mounting, Front Side, Solder, PCB or Quick-connect Terminal	5091
Appliance Outlet further types to 5220	

Connector Overview complete



4782 Mounting: Power Cord, 3 x 1 mm ² / 3 x 18 AWG, Cable, Connector: IEC C13	4782
4785 Mounting: Power Cord, 3 x 1 mm ² / 3 x 18 AWG, Cable, Connector: IEC C13	4785
4300-06 Mounting: Power Cord, 3 x 1 mm ² / 3 x 18 AWG, Cable, Connector: IEC C13	4300-06
4781 Mounting: Power Cord, 3 x 1 mm ² / 3 x 18 AWG, Cable, Connector: IEC C15	4781
4784 Mounting: Power Cord, 3 x 1 mm ² / 3 x 18 AWG, Cable, Connector: IEC C15	4784
Connector further types to 5220	

The specifications, descriptions and illustrations indicated in this document are based on current information. All content is subject to modifications and amendments. Information furnished is believed to be accurate and reliable. However, users should independently evaluate the suitability and test each product selected for their own applications.